



While facing a ghost, press and release (A) to flash it with your Flashlight.


Flashing a ghost will momentarily stun it



As you suck up a ghost with the Poltergust 5000, the ghost's power will decrease. Move  $\bigcirc$  in the direction opposite from the escaping ghost to fill the power gauge.

#### POWER GAUGE





When the power gauge fills up, press (A) to give the Poltergust 5000 a surge of power that will quickly decrease the ghost's power. When the ghost's power is reduced to zero, it is captured.

- Luigi™ can lose hearts if a ghost drags him around.
- You can press (B) to dodge attacks while trying to capture a ghost.

### (Nintendo<sup>®</sup>)

...

Nintendo of America Inc. P.O. Box 957 Redmond, WA 98073-0957 U.S.A. www.nintendo.com





Product recycling information: visit recycle.nintendo.com

PRINTED IN USA



## INSTRUCTION BOOKLET

Poltergust 5000 The Poltergust 5000 is the latest in ghost-catching technology from the brilliant mind of Professor E. Gadd. This custom, all-in-one vacuum cleaner has both suction and blowing functionality, and is powerful enough to capture large ghosts and pick up heavy objects. But that's not all - the Poltergust 5000 features attachments such

as the Strobulb, which can stun

which can reveal illusions!

ghosts, and the Dark-Light Device,

## CONTROLS

Here are the basic controls for Luigi and the Poltergust 5000

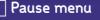


Press L to expel air from the Poltergust 5000 or to shoot things stuck to its nozzle.



## View the map

You can use the Touch Screen to slide the map and view mission objectives.



Press START to pause the game, retry a mission, exit a mission, or view control instructions.

**START** 





Look

down

## Vacuum

Press R to suck up ghosts and other items or attach things to the end of the Poltergust 5000.

The Poltergust 5000 can suck up items such as curtains and carpets. When the power gauge appears, move to pull the object, and then press (A) when the gauge is full.

## X Look up

## (When 🗴 appears) Press 💢 to investigate

You can open doors and peer through windows to investigate. When peering, tilt the system or move to look around.

# (A) Strobulb flash

After obtaining the Strobulb attachment, you can use the Flashlight to stun ghosts and defeat small enemies.



## Dark-Light Device

Press and hold (Y) to activate the Dark-Light Device, which allows you to reveal illusions such as invisible objects.



The Official Seal is your assurance that this product is licensed or manufactured by Nintendo. Always look for this seal when buying video game systems, accessories, games and related products.

# FOR MORE INFORMATION, SEE THE BUILT-IN INSTRUCTION MANUAL

To view the built-in instruction manual, tap the button labeled "Manual" displayed on the HOME Menu.

#### **NEED HELP PLAYING A GAME?**

For game-play assistance, we recommend using your favorite Internet search engine to find tips for the game you are playing. Some helpful words to include in the search, along with the game's title, are: "walk through," "FAQ," "codes," and "tips."

## THIS GAME CARD WILL WORK ONLY WITH THE NINTENDO 3DS™ VIDEO GAME SYSTEM.

Co-op Play
2 - 4 players

ALLOWS WIRELESS MULTIPLAYER GAMES WITH EACH NINTENDO 3DS SYSTEM CONTAINING A SEPARATE GAME CARD.



ALLOWS WIRELESS MULTIPLAYER GAMES DOWNLOADED FROM ONE GAME CARD.



ALLOWS ONLINE PLAY THROUGH THE INTERNET.

## (Nintendo<sup>\*</sup>)

© 2013 Nintendo. Trademarks are property of their respective owners. Nintendo 3DS is a trademark of Nintendo. © 2013 Nintendo

PLEASE CAREFULLY READ THE NINTENDO 3D5™ OPERATIONS MANUAL BEFORE USING YOUR SYSTEM GAME CARD OR ACCESSORY. THIS MANUAL CONTAINS IMPORTANT HEALTH AND SAFETY INFORMATION

IMPORTANT SAFETY INFORMATION: READ THE FOLLOWING WARNINGS BEFORE YOU GRAPE RCHILD PLAY VIDEO GAMES.

### **AWARNING - 3D FEATURE ONLY FOR CHILDREN 7 AND OVER**

Viewing of 3D images by children 6 and under may cause vision damage. Use the Parental Control feature to restrict the display of 3D images for children 6 and under. See the Parental Controls section in the Nintendo 3DS Operations Manual for more information.

## **AWARNING - SEIZURES**

- Some people (about 1 in 4000) may have seizures or blackouts triggered by light flashes or patterns, and this may occur while they
  are watching TV or playing video games, even if they have never had a seizure before.
- Anyone who has had a seizure, loss of awareness, or other symptom linked to an epileptic condition should consult a doctor before
  playing a video game.

Parents should watch their children play video games. Stop playing and consult a doctor if you or your child has any of the following symptoms:

Convulsions Altered vision Eye or muscle twitching Involuntary movements

Loss of awareness Disorientation

To reduce the likelihood of a seizure when playing video games:

- Sit or stand as far from the screen as possible.
- 2. Play video games on the smallest available television screen.
- B. Do not play if you are tired or need sleep.

- 4. Play in a well-lit room.
- 5. Take a 10 to 15 minute break every hour.

#### **WARNING - EYESTRAIN AND MOTION SICKNESS**

Playing video games can result in eyestrain after a sustained period of time, and perhaps sooner if using the 3D feature. Playing video games can also result in motion sickness in some players. Follow these instructions to help avoid eyestrain, dizziness, or nausea:

- Avoid excessive play, It is recommended that parents monitor their children for appropriate play.
- Take a 10 to 15 minute break every hour, or every half hour when using the 3D feature, even if you don't think you need it. Each
  person is different, so take more frequent and longer breaks if you feel discomfort.
- If your eyes become tired or sore while playing, or if you feel dizzy or nauseated, stop and rest for several hours before playing again.
- If you continue to have any of the above symptoms, stop playing and see a doctor.

### WARRANTY & SERVICE INFORMATION

You may need only simple instructions to correct a problem with your product. Try our website at support.nintendo.com or call our Consumer Assistance Hotline at 1-800-255-3700, rather than going to your retailer. Hours of operation are 6 a.m. to 7 p.m., Pacific Time, Monday - Sunday (times subject to change). If the problem cannot be solved with the troubleshooting information available online or over the telephone, you will be offered express factory service through Nintendo. Please do not send any products to Nintendo without contacting us first.

HARDWARE WARRANTY • Nintendo of America Inc. ("Nintendo") warrants to the original purchaser that the hardware product shall be free from defects in material and workmanship for twelve (12) months from the date of purchase. If a defect covered by this warranty occurs during this warranty period, Nintendo will repair or replace the defective hardware product or component, free of charge." The original purchaser is entitled to this warranty ponly if the dorfourchase is registered at point of sale or the consumer can demonstrate, to Nintendo's satisfaction, that the product was purchase within a least 12 months.

**GAME & ACCESSORY WARRANTY** • Nintendo warrants to the original purchaser that the product (games and accessories) shall be free from defects in material and workmanship for a period of three (3) months from the date of purchase. If a defect covered by this warranty occurs during this three (3) month warranty period, Nintendo will repair or replace the defective product, free of charge.\*

**SERVICE AFTER EXPIRATION OF WARRANTY** • Please try our website at support untendo com or call the Consumer Assistance Hotline at 1-800-255-3700 for troubleshooting information and repair or replacement options and pricting.

\*In some instances, it may be necessary for you to ship the complete product, FREIGHT PREPAID AND UNSURED FOR LOSS OR DAMAGE, to Nintendo. Please do not send any products to Nintendo without contacting us first.

WARRANTY LIMITATIONS • THIS WARRANTY SHALL NOT APPLY IF THIS PRODUCT: (a) IS USED WITH PRODUCTS NOT SOLD OR LICENSED BYNINTENDO (INCLUDING, BUT NOT LIMITED TO, NON-LICENSED GAME ENHANCEMENT, AND COPIED POVICES, ADAPTERS, SOFTWARE, AND POWER SUPPLIES; (b) IS USED FOR COMMERCIAL PURPOSES (INCLUDING RENTALL); (c) IS MOBIFIED OR TRAMPRED WITH-(4) IS SPAMAGED BY RENTALL PURPLES (INCLUDING RENTALL); (c) IS MOBIFIED OR TRAMPRED WITH-(4) IS SPAMAGED BY RENTALL PURPLES (INCLUDING RENTALL); (c) IS MOBIFIED OR TRAMPRED WITH-(4) IS SPAMAGED BY RENTALL PURPLES (INCLUDING RENTALL); (c) IS MOBIFIED OR TRAMPRED WITH-(4) IS AND THE SERIAL NUMBER ALTERED, DEFACED OR REMOVED.

ANY APPLICABLE IMPLIED WARRANTIES, INCLUDING **WARRANTIES OF MERCHANTABILITY** AND FITNESS FOR A PARTICULAR PURPOSE, ARE HEREBY LIMITED IN DURATION TO THE WARRANTY PERIODS DESCRIBED ABOVE (12 MONTHS OR 3 MONTHS AS A PPLICABLE). IN NO EVENT SHALL NINTENDO BE LIABLE FOR CONSEQUENTIAL OR INCIDENTAL DAMAGES REVULTING FROM THE BREACHOF A MYLIMIPLED OR EVENESS WARRANTO, SOME STATES DO NOT ALLOW LIMITATIONS ON HOW LONG AN IMPLIED WARRANTY LASTS OR EXCLUSION OF CONSEQUENTIAL OR INCIDENTAL DAMAGES, SO THE ABOVE LIMITATIONS MAY NOT APPLY TO YOU.

This warranty gives you specific legal rights. You may also have other rights which vary from state to state or province to province. Nintendo's address is: Nintendo of America Inc., P.O. Box 957, Redmond, WA 98073-0957 U.S.A.

This warranty is only valid in the United States and Canada.

### NEED HELP WITH INSTALLATION, MAINTENANCE OR SERVICE?

Nintendo Customer Service

SUPPORT.NINTENDO.COM or call 1-800-255-3700

**AWARNING - REPETITIVE MOTION INJURIES** 

Playing video games can make your muscles, joints, or skin hurt. Follow these instructions to avoid problems such as tendinitis, carpal tunnel syndrome or skin irritation:

Avoid excessive play. Parents should monitor their children for appropriate play.

- Take a 10 to 15 minute break every hour, even if you don't think you need it.
- When using the stylus, you do not need to grip it tightly or press it hard against the screen. Doing so may cause fatigue or discomfort.
- If your hands, wrists, or arms become tired or sore while playing, or if you feel symptoms such as tingling, numbness, burning or stiffness, stop and rest for several hours before playing again.
- If you continue to have any of the above symptoms or other discomfort during or after play, stop playing and see a doctor.

#### **IMPORTANT LEGAL INFORMATION**

This Nintendo game is not designed for use with any unauthorized device. Use of any such device will invalidate your Nintendo product warranty. Copying of any Nintendo game is illegal and is strictly prohibited by domestic and international intellectual property laws. "Back-up" or "archival" copies are not authorized and are not necessary to protect your software. Violators will be prosecuted. REY-E

DEV D